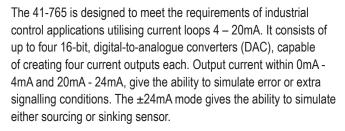
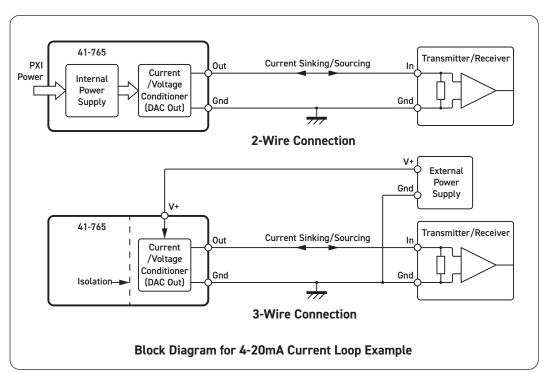
- Ideal for 4–20mA Industrial Current Loop Simulation
- Multiple Modes of Operation: 4-20mA, 0-24mA,
  +/-24mA, 0-5V, +/-12V & +/-5V
- Self-powered, Sourcing/Sinking with Positive or Negative Logic
- From 4 up to 16 Channels in One Slot Module
- Ability to Work in Full Isolation to Avoid Ground Loops
- 16-bit Resolution Output Control Within 1µA
- Accuracy of ±0.1% ± Resolution
- Programmable Slew Rate
- Short and Open Simulation
- Supported by PXI or LXI/USB Chassis
- Kernel and VISA Drivers
- 3 Year Warranty





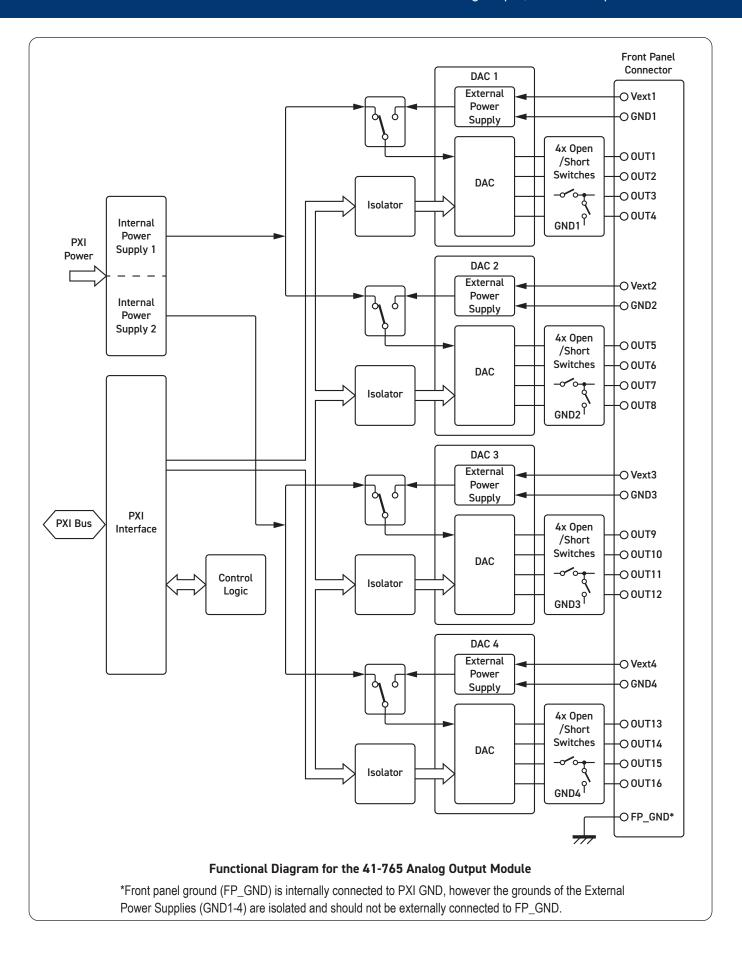
Typical applications of this module span across: 4 – 20mA current loops, analogue output modules, programmable logic controllers (PLCs), industrial automation, sensor transmitters, process control.

The outputs can work in one of several modes of operation: 4-20mA, 0-24mA or +/-24mA. As well as low power voltage modes of operation: 0-5V, +/-12V or +/-5V.



Each DAC of the module can be powered up independently, either from the chassis power supply or can work as fully isolated unit, being powered up from an external source. This approach removes issues of ground looping. The DAC is always sourcing either on positive or negative logic, so no voltage source is required in-line.

Each channel of the 41-765 module is able to simulate the short and open circuit conditions that can be experienced in a system due to faulty wiring or sensors.





#### Specification

Number of Channels:	16, 12, 8 or 4	
Output Current		
(each Channel):	4-20mA, 0-24mA, +/-24mA,	
	0-5V, +/-12V or +/-5V	
Resolution:	16 bit – less than 1uA per 1 LSB	
Error:	±0.1 FSR Total Unadjusted Error	
DNL	±1 LSB	
Fault Simulation:	Open or Short Circuit	
Channel Isolation:	Full isolation mode in banks of 4	
	channels (per DAC)	
External PSU input:	16.5VDC to 60VDC, 500mA	

## **Power Requirements**

+3.3V	+5V	+12V	-12V
TBA	0	TBA	0

#### Mechanical Characteristics

Single slot 3U PXI (CompactPCI card).

3D models for all versions in a variety of popular file formats are available on request.

#### Connectors

PCI Interface: 33MHz, 32 bit address, 16 bit data

Interface is compatible with PXI, PXI Express Legacy and PXI Express Hybrid slots.

Signals via front panel 78-pin male D-type connector, for pin outs please refer to the operating manual.

## Operating/Storage Conditions

## **Operating Conditions**

Operating Temperature: 0°C to +55°C

Humidity: Up to 90% non-condensing

Altitude: 5000m Storage and Transport Conditions

Storage Temperature: -20°C to +75°C

Humidity: Up to 90% non-condensing

Altitude: 15000m

#### PXI & CompactPCI Compliance

The module is compliant with the PXI Specification 2.2. Local Bus, Trigger Bus and Star Trigger are not implemented.

Uses a 33MHz 32-bit backplane interface.

## Safety & CE Compliance

All modules are fully CE compliant and meet applicable EU directives: Low-voltage safety EN61010-1:2010, EMC Immunity EN61326-1:2013, Emissions EN55011:2009+A1:2010.\*

#### **Product Order Codes**

Analog Output Module, 16 Channel.	41-765-001
Analog Output Module, 12 Channel	41-765-002
Analog Output Module, 8 Channel	41-765-003
Analog Output Module, 4 Channel	41-765-004

**Note:** These modules are also available in PXIe versions, please contact the factory for details.

#### **Product Customization**

Pickering PXI modules are designed and manufactured on our own flexible manufacturing lines, giving complete product control and enabling simple customization to meet very specific requirements.

All customized products are given a unique part number, fully documented and may be ordered at any time in the future. Please contact your local sales office to discuss.

#### Mating Connectors & Cabling

For other connection accessories for the 41-765 please refer to the 90-006D 78-pin D-type Connector Accessories data sheet where a complete list and documentation can be found for accessories, or refer to the Connection Solutions catalog.

**Note:** If acceptance of the HART signaling is required please contact the sales office.



## Chassis Compatibility

This PXI module must be used in a suitable chassis. It is compatible with the following chassis types:

- · All chassis conforming to the 3U PXI and 3U Compact PCI (cPCI) specification
- · Legacy and Hybrid Peripheral slots in a 3U PXI Express (PXIe) chassis
- Pickering Interfaces LXI or LXI/USB Modular Chassis

#### Chassis Selection Guide

#### Standard PXI or hybrid PXIe Chassis from any Vendor:

- · Mix our 1000+ PXI switching & simulation modules with any vendor's PXI instrumentation
- Embedded or remote Windows PC control
- Real-time Operating System Support
- · High data bandwidths, especially with PXI Express
- · Integrated module timing and synchronization

## Pickering LXI or LXI/USB Modular Chassis—only accept our 1000+ PXI Switching & Simulation Modules:

- Ethernet or USB control enables remote operation
- · Low-cost control from practically any controller
- LXI provides manual control via Web browsers
- · Driverless software support
- · Power sequencing immunity

Connectivity Solutions

- · Ethernet provides chassis/controller voltage isolation
- · Independence from Windows operating system

# We provide a full range of supporting cable and connector solutions for all our switching products—20 connector families with 1200+ products. We offer everything from simple mating connectors to complex cables assemblies and terminal blocks. All assemblies are manufactured by Pickering and are guaranteed to mechanically and electrically mate to our modules.







Multiway Cable Assemblies



RF Cable Assemblies



Connector Blocks

We also offer customized cabling and have a free online Cable Design Tool that can be used to create custom cable solutions for many applications.

Visit: pickeringtest.com/cdt to start your design.

#### Mass Interconnect

We recommend the use of a mass interconnect solution when an Interchangeable Test Adapter (ITA) is required for a PXI or LXI based test system. Our modules are fully supported by both Virginia Panel and MacPanel.

## **Pickering Reed Relays**

We are the only switch provider with in-house reed relay manufacturing capability via our Relay Division. These instrument grade reed relays feature **SoftCenter™** technology, ensuring long service life and repeatable contact performance.

To learn more, please go to: pickeringrelay.com







## **Programming**

Pickering provide kernel, IVI and VISA (NI & Keysight) drivers which are compatible with all Microsoft supported versions of Windows and popular older versions. For a list of all supporting operating systems, please see: pickeringtest.com/os

The VISA driver is also compatible with Real-Time Operating Systems such as LabVIEW RT. For other RTOS support contact Pickering. These drivers may be used with a variety of programming environments and applications including:

- · Pickering Interfaces Switch Path Manager
- National Instruments products (LabVIEW, LabWindows/CVI, Switch Executive, MAX, TestStand, VeriStand, etc.)
- Microsoft Visual Studio products (Visual Basic, Visual C+)
- Keysight VEE and OpenTAP
- Mathworks Matlab
- Marvin ATEasy
- MTQ Testsolutions Tecap Test & Measurement Suite

Drivers for popular Linux distributions are available, other environments are also supported, please contact Pickering with specific enquiries. We provide Soft Front Panels (SFPs) for our products for familiarity and manual control, as well as comprehensive documentation and example programs to help you develop test routines with ease.

To learn more about software drivers and development environments, please go to:

#### pickeringtest.com/software

## Signal Routing Software

Our signal routing software, Switch Path Manager, automatically selects and energizes switch paths through Pickering switching systems. Signal routing is performed by simply defining test system endpoints to be connected together, greatly accelerating Test System software development. To learn more, please go to: pickeringtest.com/spm



## Diagnostic Relay Test Tools

eBIRST Switching System Test Tools are designed specifically for our PXI, PCI or LXI products, these tools simplify switching system fault-finding by guickly testing the system and graphically identifying the faulty relay.

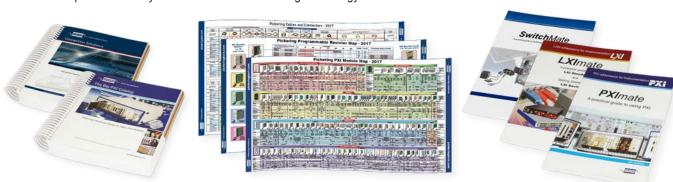
To learn more, please go to: pickeringtest.com/ebirst

## Three Year Warranty & Guaranteed Long-Term Support

All standard products manufactured by Pickering Interfaces are warranted against defective materials and workmanship for a period of three years from the date of delivery to the original purchaser. Extended warranty and service agreements are available for all our modules and systems with various levels to suit your requirements. Although we offer a 3-year warranty as standard, we also include guaranteed longterm support—with a history of supporting our products for typically 15-20 years. To learn more, please go to: pickeringtest.com/support

#### **Available Product Resources**

We have a large library of product resources including success stories, product and support videos, articles, as well as complete product catalogs and product reference maps to assist when looking for the switching, simulation and cable and connector solutions you need. We have also published handy reference books on Switching Technology and for the PXI and LXI standards.



To view, download or request any of our product resources, please visit: pickeringtest.com/resources



